Autonomy pathways to compare active teaching methods in undergraduate Physiology classes

Faadiel Essop

Department of Physiological Sciences Stellenbosch University





science natuurwetenskappe eyobunzululwazi

The discipline of Physiology



"Physiology is the study of life, specifically, how cells, tissues, and organisms <u>function</u>.
Physiologists are constantly trying to answer key questions in areas ranging from the functions of single cells to the <u>interactions</u> between human populations and our environment..".



Mansur ibn Ilyas: 1394-1409 AD

The discipline of Physiology



Physiology is focused on:

- a) the "bigger" concepts such as "<u>homeostasis</u>"
- b) <u>integration</u> and <u>communication</u> between various organ systems

Joyner 2011; Nobel 2018

Mansur ibn Ilyas: 1394-1409 AD

Physiology T & L challenges - #1: the discipline

Physiology is "hard" – some student surveys

"difficult to comprehend or explain" "with a great deal of effort"

Factors making Physiology "hard" for students to learn

- Nature of the discipline
- Ways we teach
- What students bring


Physiology T & L challenges - #1: the discipline

How We Learn

Adv Physiol Educ 31: 34–40, 2007; doi:10.1152/advan.00057.2006.

What makes physiology hard for students to learn? Results of a faculty survey

- Requires the students to reason causally (mechanistically)
- Fail to appreciate integrative nature of physiological mechanisms
- Students compartmentalize (pigeon-hole) everything
- Students think learning = memorization of facts (content 1)
- Teachers talk too much and students talk too little (ranked #13 out of 17 factors)



Teachers expect too many memorized facts and too little understanding Teachers talk too much and students talk too little Encourages the tendency to teleological thinking Poor job of defining and communicating learning performance objectives Teachers and authors use language imprecisely Students assume ALL physiological responses benefit organism

D, properties of domain; T, teaching; S, what students bring to class.

Physiology T & L challenges - #2: the "transfer" Worldviews of Baby Boomers (born: 1946-1964) & Gen X (born: 1965-1976)



Sacrifice family

Baby Boomers


Independent **Multi-tasking** Pragmatic Self-sufficient Hard worker Skepticism



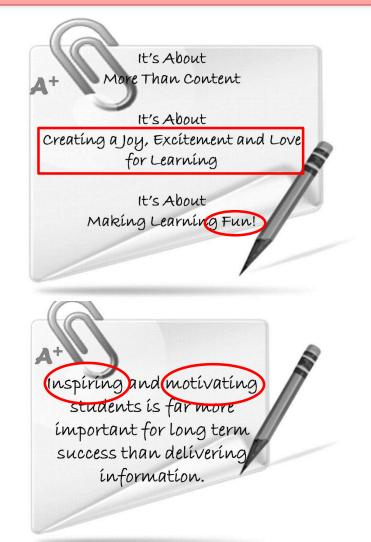
Physiology T & L challenges - #2: the ''receivers'' The world according to Gen Z (born: 1995-2000)



Active learning strategies to begin to counter Physiology T & L challenges



Smithsonian Institute lecture hall; 1859



Essop's reflections: behavior & heart disease



CLINICAL RESEARCH Coronary heart disease

Don't worry, be happy: positive affect and reduced 10-year incident coronary heart disease: The Canadian Nova Scotia Health Survey

Karina W. Davidson*, Elizabeth Mostofsky, and William Whang

Department of Medicine, Center for Behavioral Cardiovascular Health, Columbia University Medical Center, 622 West 168th Street, PH9 Room 948 Received 19 August 2009; revised 7 December 2009; accepted 17 December 2009; online publish-ahead-of-print 17 February 2010

"Positive affect is defined as the experience of pleasurable emotions such as joy, happiness, excitement, enthusiasm, and contentment".

year incident coronary heart disease; preventative strategies should increase ory. There were 145 (8.3%) acute non-fatal or fatal ischaemic heart disease events during th 14 916 person-years of observation. In a proportional hazards model controlling for age, sex, and cardiovascular risk factors, positive affect predicted CHD (adjusted HR, 0.78; 95% CI 0.63-0.96 per point; P = 0.02), the covariate depressive symptoms continued to predict CHD as had been published previously in the same patients (HR, 1.04; 95% CI 1.01-1.07 per point P = 0.004) and hostility and anxiety did not (both P > 0.05).

In this large, population-based study, increased positive affect was protective against 10-year incident CHD, suggesting that preventive strategies may be enhanced not only by reducing depressive symptoms but also by increasing positive affect.

Keywords

Positive affect • Coronary artery disease • Depressive symptoms • Hostility • Anxiety

Introduction

Conclusion

Previous studies have found that positive affect is associated with increased survival, improved immune function, and lower risk of diabetes and hypertension,¹⁻⁴ whereas negative emotions such as anger/hostility⁵ and depression^{6,7} are associated with a higher risk of incident coronary heart disease (CHD). Positive affect is defined as the experience of pleasurable emotions such as joy, happiness, excitement, enthusiasm, and contentment.8 These feelings can be transient, but they are usually stable and trait-like, particularly in adulthood.3 Interestingly, positive affect is largely independent of negative affect, as someone who is generally a happy, contented person can also occasionally be anxious, angry, or depressed.⁹ Positive affect has been proposed as a protective

factor for ill-health for many years.¹⁻³ However, there has been little research to address the question of whether positive affect protects against CHD.^{2,4,10} We therefore examined whether clinically assessed positive affect is associated with a reduced risk of incident CHD independent of negative affect using data from a large population-based sample.

Methods

Study population

The Canadian Nova Scotia Health study¹¹ is a population-based survey implemented by Heart Health Nova Scotia in partnership with the Nova Scotia Department of Health to estimate the distributions of selected

* Corresponding author. Tel: +1 212 342 4493, Fax: +1 212 342 3431, Email: kd2124@columbia.edu

Published on behalf of the European Society of Cardiology. All rights reserved. © The Author 2010. For permissions please email: journals.pd

Eur Heart J 2010; 31: 1065-1070

Positive affect was protective against 10-

Active and student-centered learning in Physiology

Table 1. The big ideas: a map between two big-picture categorizations of the important conceptual ideas our students should be learning

Goals to support student-centered learning

- Selectively reducing body of knowledge required
- Focusing on generalities that are transferable

 Providing foundational scaffolding for learning new content later Core Concepts of Physiology [Michael et al. (38)]


Evolution Cell theory Genes to proteins Homeostasis Interdependence Levels of organization Cell-cell communication Cell membrane

Mass balance Flow down gradients Physics/chemistry Energy Structure/function

Active and student-centered learning in Physiology

- "students learn more ... from courses that implement active approaches rather than traditional lecture"
- "meaningful learning ... students can solve appropriate problems"
- "The instructor ... is to help the student by creating environments in which learning is likely to occur."

Introducing active learning strategies into Physiology classes: cooking up the perfect storm?





Class size: ~225 students Nature of venue: not ideal

Active learning strategy #1: Burning Questions

An elderly South African lady (75 years old) fainted at the (crowded) airport while you are waiting for your flight (some delay). She has some medical information on a bracelet: heart rate irregular & high, hypertensive, coronary artery disease.

- a) Based on what <u>discussed in our classes</u>, explain to bystanders what could be wrong with her (in terms of her heart & electrical system). Focus on normal & abnormal states.
- b) What course of action(s) would you suggest provide scientific reasons to back-up your choice. Note: 3-4 slides max to answer a) and b).

Slide pops up in class (surprise, fun) Go over question and ask for volunteers Students prepare for next class – access to lecturer if needed Rest of class – can also answer & write out

Active learning strategy #1: Burning Questions

HWW Principle

How: e.g. how does this happen? What: what causes it e.g. risk factors Why: why is a certain response initiated; why is it important to know? Ability to explain to laypersons

"Spine" of Critical Reflexivity and Reflection for all lectures, tests/exams & post-assessment discussions

"...from this perspective, teaching focuses on enabling students to think more critically about themselves, their assumptions, actions, and situations they encounter" (Ann Cunliffe p.411 [2004]).

Active learning strategy #1: Burning Questions





Burning question #2

Earlier this morning, your res room mate (art student) stumbled while getting up from her bed. You are not the prying type but have vaguely heard before that she has some "blood pressure trouble" and also a diabetic (using "water" pills). You also know that she spends prolonged times lying down whilst busy on Instagram and What's app – literally hours at a time. Since you are a final year Physiology student, she requested you to explain why she felt dizzy and tumbled down (quite few times now). Any advice how to deal with this?



Active learning strategy #1: Burning Questions - immediate feedback in same lecture

Atrial or ventricular fibrillation (arryhthmia)? – discuss normal pathway of electrical conductance in the heart (e.g. SA node, inter-atrial & inter-nodal pathways, Bundle of His, Purkinje fibers, AV node delay, normal ECG pattern, tachycardia).

Discuss atrial fibrillation – what happens (atria contract too fast, insufficient time for atria to contract properly, blood pooling, ectopic firing, AV node increased firing, ventricles increase contraction but cannot match atria, abnormal ECG) & why this could have happened (why in this individual?). She is old, hypertensive – impact on cardiac function in this case? Crowded airport, delayed flight = stress! Hypertension, coronary artery disease, stress – linked to atrial fibrillation. Familial/genetic?

Outcomes? Blood clots, stroke, edema, fainting due to insufficient oxygen delivery to the brain by the heart.

What can be done? CPR, defibrillator (if available), β-blockers, ECG, pacemaker.

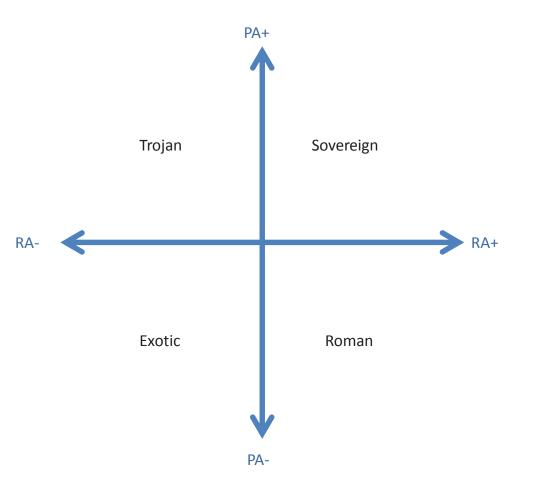
Philosophy of answering questions: Spend time reading the question to determine <u>what exactly is required</u>. Good questions to pose to yourself: remember the HWW Principle -How? What? Why? Integration of information (think "across slides" or lectures). Invitation for assessment of next Burning Question(s).

Legitimation code theory

Uncovering/making explicit knowledge practices or organizing the principles underlying them

Legitimation code theory

Uncovering/making explicit knowledge practices or organizing the principles underlying them



Positional Autonomy (PA):

Relations between positions (the things within it: actors, ideas, objects, theories, practices, ways of doing) within a context and positions from outside it.

Relational Autonomy (RA):

Relations between the principles (ways things are arranged, what they are for) from within the context and from elsewhere.

Maton & Howard, 2018

Positional autonomy

Refers to the *objects* included in the teaching

PA+

Teaching theories, objects, methods and/or concepts from inside the curriculum

PA-

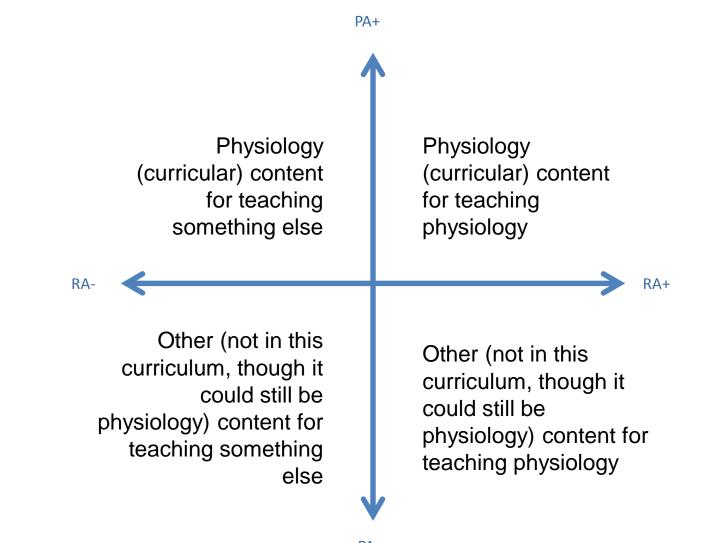
Teaching theories, objects, methods and/or concepts from outside the curriculum

Relational autonomy

Refers to the *purpose* of the pedagogy/curriculum

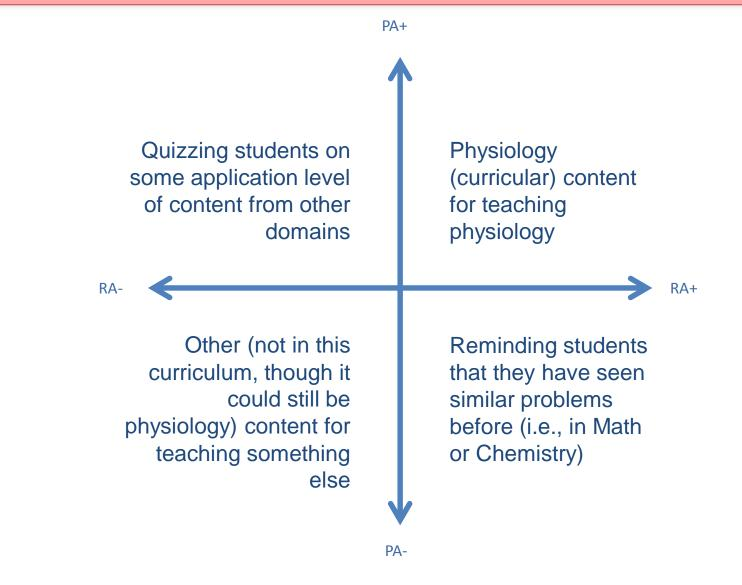
RA+ To learn Physiology RA-To learn something other than Physiology

Towards integration..

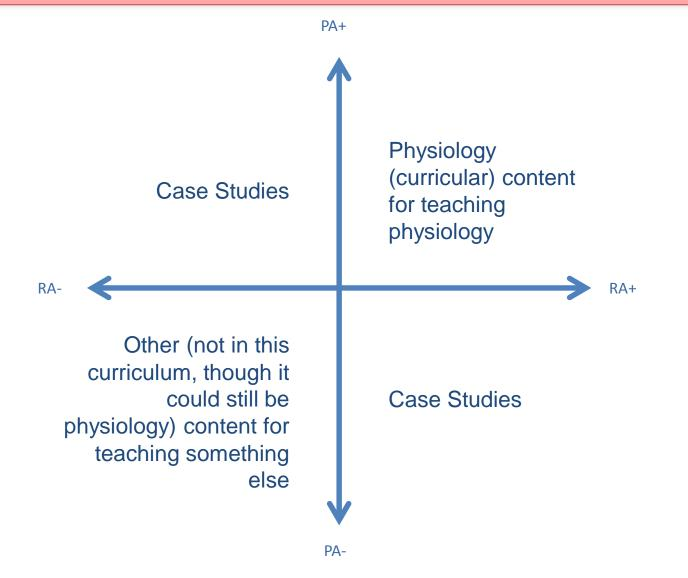


PA-

Best practices in Physiology teaching: the ideal



Best practices in Physiology teaching: the ideal



Goodman et al., Adv Physiol Educ 2018;42:417-423

Legitimation code theory: translational device

Positional autonomy



3rd year Physiology curriculum at SU -cardiovascular module content -content from other Physiology modules

Legitimation code theory: translational device

Relational autonomy



Learning to integrate 3rd year Physiology topics to solve realworld problems -integrate to solve real-world problems -integrate to solve simplified problems -principles of problem solving in Physiology -principles of solving problems

Autonomy tours: integration & application

PA+



Other (not in this curriculum, though it could still be physiology) content for teaching something else

Other (not in this curriculum, though it could still be physiology) content for teaching physiology

PA-

Burning Questions: some student feedback

- "..good way of forcing oneself to read.."
- "..forced me to do additional research.."
- "The burning questions were a way for me to <u>comprehend</u> what is taught in class and <u>apply it to real life examples</u>".
- "It is not about parrot studying the theory but <u>actually</u> <u>understanding</u> it".
- "I also love the idea of <u>applying</u> the knowledge we learn in class".
- "The prospect of the research work to be completed <u>excited me</u> more than anything else".
- "Burning Questions activate your brain and forces you to look at the information given in class <u>critically</u>. Through this, you learn a lot more than sitting in a lecture for 50 minutes. It also...promotes integrative learning".

Burning Questions: some student feedback

- "In terms of the research methodology itself, I learnt that you need to try <u>understand everything</u> that you read in the article or in the lecture notes before moving on to research."
- "It required us as students to think about the topic critically, engage and to <u>formulate one's own ideas</u>, as opposed to being given all of the information."
- "It taught me that everything I communicate has to be <u>backed up by</u> relevant and accurate knowledge."
- "This exercise made me realise that you must start by <u>analyzing the</u> <u>question</u> – what exactly is being asked."
- "It taught me that we have access to such an immense amount of information, that it is sometimes more difficult to figure out <u>where to</u> <u>start</u>, rather than actually formulating an answer."

Eight-year-old Finnish girl on visit to Cape Town has gone missing while walking in Jonkershoek valley – 30 mins ago. Two Stellenbosch University Physiology friends are around and volunteer to assist to help find her..








I know! My grandma uses

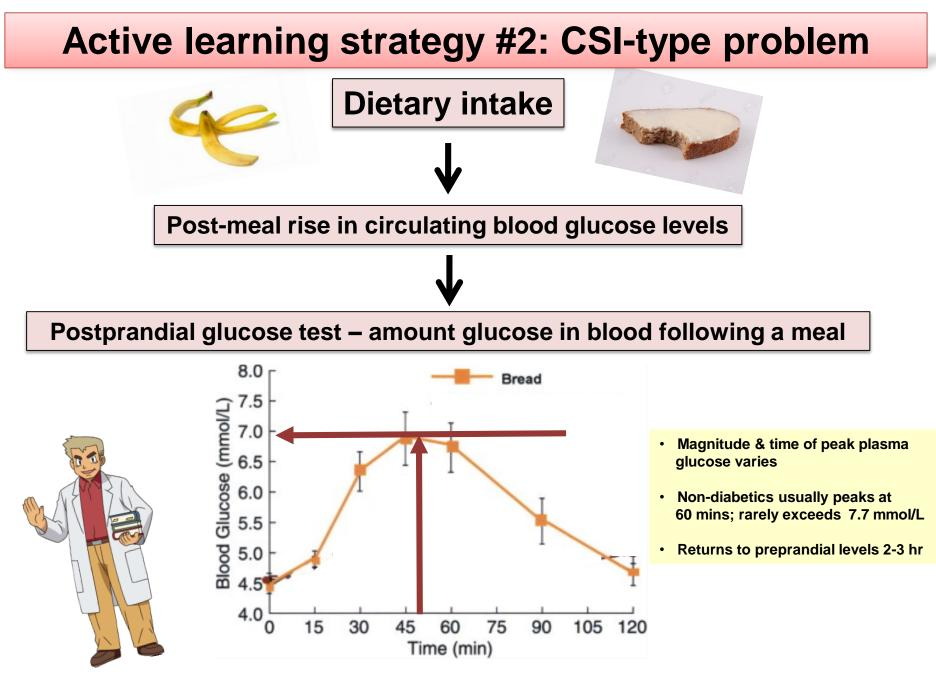
it to check her

blood sugar!



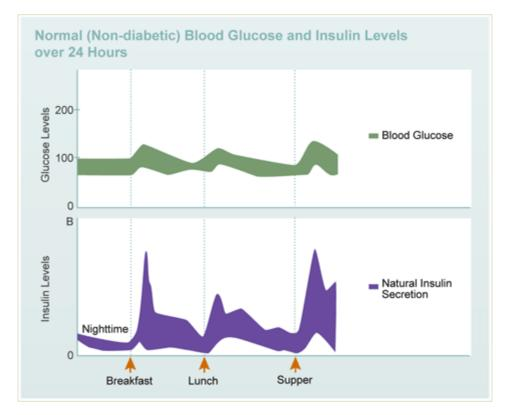






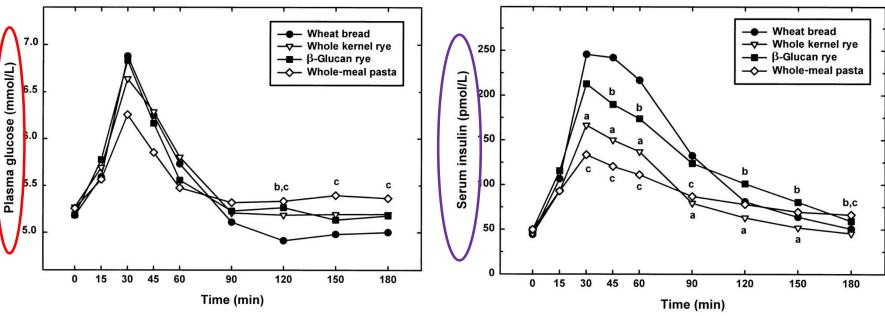
JACC 2008; 51: 249-255







Diabetes Care 1997; 20(8): 1279-1286



Am J Clin Nutr 2002;75:254-262

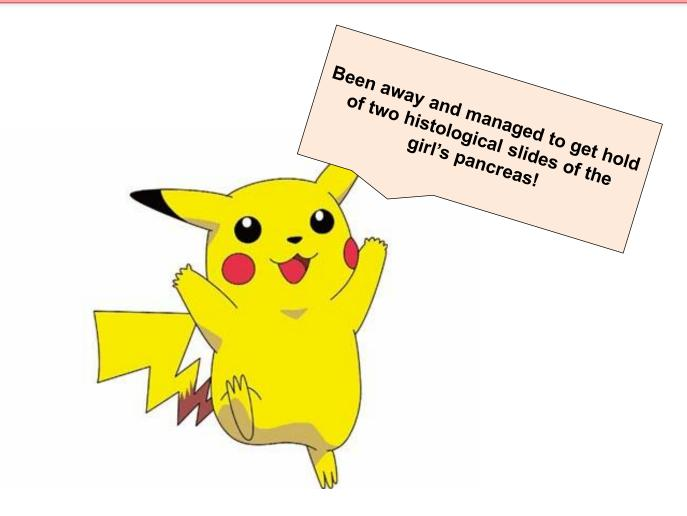
Insulin values usually given as μIU/mL (micro international units/mL) or pmol/L To convert pmol/L values: divide it by a factor of 7.715



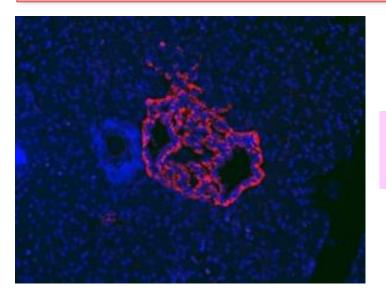
NHANES III Study: mean fasting level 60 pmol/L (n=17, 319 US individuals) Diabetes Metab Res Rev 2002; 18(2): 149-155

Mixed data re ideal fasting insulin levels: some suggest below 8.4 $\mu\text{IU/mL}$ are optimal

Active learning strategy #2: CSI-type problem

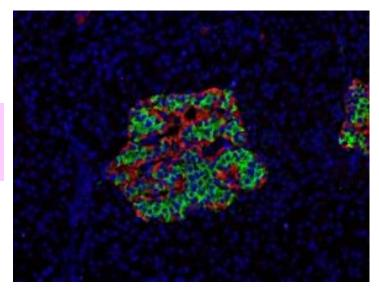


Active learning strategy #2: CSI-type problem

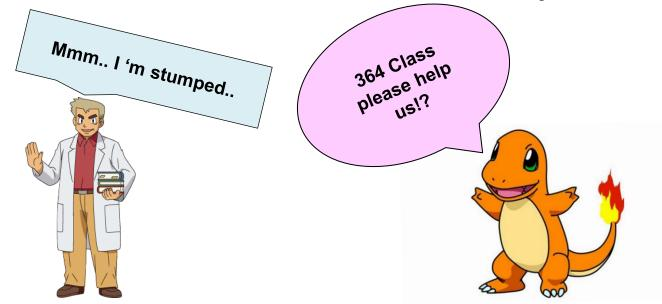


Islets 2011; 3: 131-138

Islet of Langerhans Red: alpha cells Green: beta cells



Diabetologia 1987; 30: 757-762




Active learning strategy #2: acknowledging contributions of others (not from the "West")

1552 BC: Hesy-Ra, a physician in the 3rd Egyptian Dynasty documents frequent urination (polyuria)








Active learning strategy #2: acknowledging contributions of others (not from the "West")

•1552 BC: Hesy-Ra, a physician in the 3rd Egyptian Dynasty documents frequent urination (polyuria).

•500-400 BC: Charak & Sushrut, Hindu physicians – "madhumeha" (sweet urine); also noticed ants congregated around urine of sick individuals; noticed most prevalent in those overweight and indulging in sweet & fatty foods.





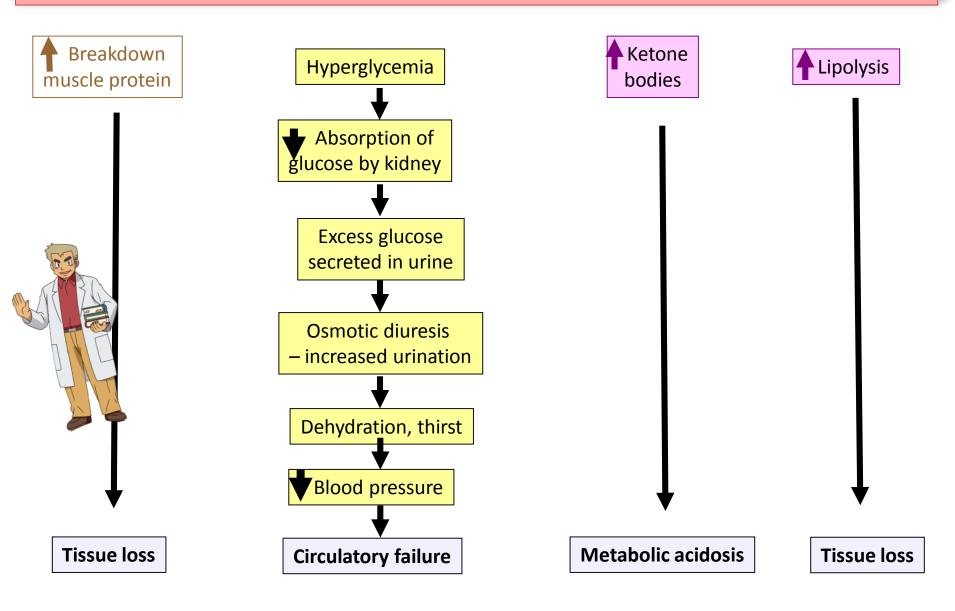
Active learning strategy #2: acknowledging contributions of others (not from the "West")



•980-1037 AD: Avicenna, provided detailed account in his "Canon of Medicine" describing abnormal appetite, decline of sexual function and emphasized taste i.e. sweet urine; urine tasters.



Some clinical outcomes of type 1 diabetes



Silverthorn, Figure 22-16, p737 - adapted

The case is solved, well done!

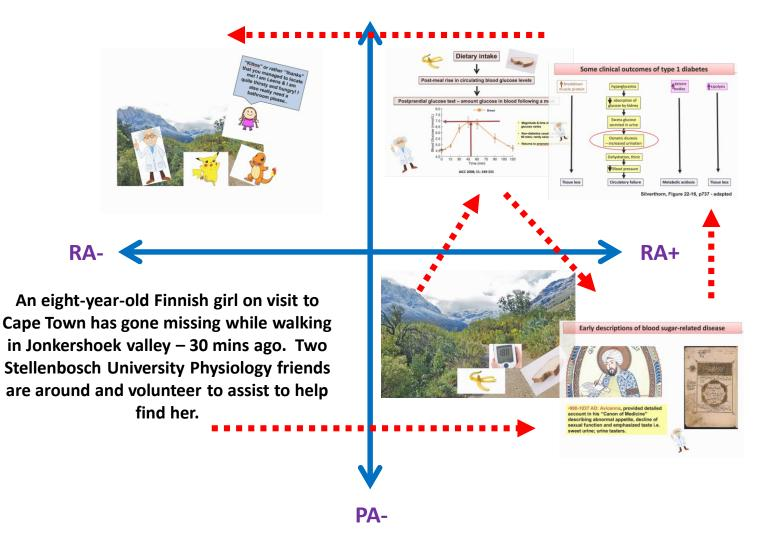


Two relatively easy articles on type 1 diabetes onset: BMJ 2004;328:750-754 & Lancet 2014; 383: 69-82

Will make articles available on Sunlearn!

Autonomy tours: integration & application

PA+



Burning question: a real life scenario!

"Recently, my hyper-health conscious Aunt and Uncle had my 16 year old cousin do a 7 day juice cleanse to "make her body more alkaline". This concerned me because none of them are medical professionals or physiologists and I was not sure upon what they were basing this cure-all-vegan diet. I also know that the pH of the body has a very fine range within it should stay; or else you die.

So, I read from my textbook and other sources and quickly realised that what they were measuring (the pH of the urine) is not a reflection of the pH of the blood. I also read that although there is little to no science backing the wonder of a juice cleanse, it should not do too much harm if a person is healthy. And alas, my cousin is still around (and I realized I don't really need to intervene). A real life burning question."

Assessments: tests, assignments, exams

Your father is saddled with two partly blocked arteries, an enlarged heart and is scheduled for a percutaneous coronary intervention (PCI) at the Stellenbosch General Hospital. He is 70 year-old diabetic, BMI is 33, blood pressure is 150/100, ejection fraction is 32% and his ankles quite swollen. He has recently changed his diet but for most of his life has enjoyed a lot of processed foods. A family meeting is called to discuss the impending surgical procedure and to help clarify any queries/uncertainties that may still exist. As a final year Physiology student at Stellenbosch University, you are now expected to play a vital role in the ensuing family discussions and to provide insight regarding the following questions:

1. Your mom indicated that the doctor used the term "myocardial ischemia" but that she did not really follow what he was trying to convey. Define "myocardial ischemia" and further explain the meanings of the terms "hypoxia" and "myocardial infarction". In addition, provide <u>an opinion</u> whether hypoxia is associated (or not) with myocardial ischemia – provide rationale. [4]

2. "What does the ejection value indicate in your father's case - in terms of his heart functional ability" enquires Uncle Sifiso. Explain to the family what disease state is likely associated with his low ejection fraction. Provide <u>a</u> <u>motivation</u> for your choice (refer case study for clues). [3]

3. "How did his heart become enlarged?" your mom enquires. Explain <u>how this may have occurred</u> in your father's case. What is the medical term for this condition? [4]

4. "Does Dad suffer from high or low blood pressure?" your youngest brother Pietie asks. Answer his question by <u>comparing your father's</u> <u>blood pressure data with the normal values</u> and then describe how the baroreceptor reflex regulates blood pressure by focusing on the sympathetic nervous system – use high blood pressure as an example. [8]

5. Your aunt notices some tablets for blood pressure on the table – "ACE inhibitors" and now seeks clarification. Explain which reaction ACE inhibitors targets. You then proceed to explain the various downstream, physiological effects of such inhibition that <u>should lead to a beneficial outcome in your father's case</u>. [6]

Active learning strategies - bringing it all together..

- LCT a valuable tool for planning & analyzing research
- LCT can help explain the value of various teaching methods
- Student-centered approach can be widely applied
- Real world contexts social aspects of learning emphasized
- Promotes integration, critical thinking & problem solving skills
- Spine of critical reflexivity & self-reflection (class, mentor, assessments & post-assessment) to enhance Gen Z's class experience

- Create calm & safe climate, respect, inclusivity
- Requires minimal amount of resources
- Act as mentor set example, sincerity, care, share (authenticity)
- Aim to make it a transformative & inspirational experience
- Balance between content & active learning opportunities
- Need to dedicate significant amount of time (in-class and outside)
- Have fun (everyone) always!

For lecturer

Thank you!



Thanks to Dr. Hanelie Adendorff for excellent assistance with LCT work.